

Applied Catalysis A: General 237 (2002) 121-137



www.elsevier.com/locate/apcata

Isopropanol oxidation by pure metal oxide catalysts: number of active surface sites and turnover frequencies

Deepak Kulkarni, Israel E. Wachs*

Department of Chemical Engineering, Zettlemoyer Center for Surface Studies, Lehigh University, Bethlehem, PA 18015, USA

Received 13 December 2001; received in revised form 11 May 2002; accepted 27 May 2002

Abstract

The objective of the present study was to determine the number of active surface sites and their nature, redox or acidic, for bulk metal oxide catalysts using isopropanol as a chemical probe molecule. Isopropanol oxidation activity on the following metal oxides was investigated: MgO, CaO, SrO, BaO, Y2O3, La2O3, CeO2, TiO2, ZrO2, HfO2, V2O5, Nb2O5, Ta2O5, Cr2O3, MoO₃, WO₃, Mn₂O₃, Fe₂O₃, Co₃O₄, Rh₂O₃, NiO, PdO, PtO, CuO, Ag₂O, Au₂O₃, ZnO, Al₂O₃, Ga₂O₃, In₂O₃, SiO₂, SnO₂ and Bi₂O₃. On average, the number of active surface sites for isopropanol dissociative adsorption on these catalysts was \sim 2–4 μ mol/m². The number of active surface sites enabled quantification of the turnover frequency (TOF) for these catalysts. The TOF values for the various pure metal oxides were normalized at 200 °C. The TOFs of catalysts showing redox activity vary by six-orders of magnitude $(10^2 \text{ to } 10^{-4} \text{ s}^{-1})$. For catalyst showing acidic activity, the TOFs varied by over eight-orders of magnitude (10^1 to 10^{-7} s⁻¹). The reaction products from isopropanol oxidation at low conversions reflected the nature of the active surface sites, redox or acidic, on these catalysts. Redox surface sites yield acetone and acidic surface sites yield propylene. Small amounts of isopropyl ether formation are sometimes also observed via bimolecular recombination of surface isopropoxide species on acidic surface sites. All catalysts with the exception of Fe_2O_3 and TiO_2 , exhibited extremely high selectivity to either redox or acidic products. Except for the sharp decrease in TOFs towards redox products with increasing bulk M–O heats of formation at low $-\Delta H_f$, no correlations were found between the TOFs and bulk metal oxide properties (TPR–H₂ and $-\Delta H_{\rm f}$). However, an inverse relation was found between the TOFs (redox) and the surface isoproposide intermediate decomposition temperature at low decomposition temperatures. At moderate and high decomposition temperatures, the TOFs (redox) were almost independent of the surface isopropoxide decomposition temperature. The selectivity of the metal oxide catalysts was found to be independent of the TOFs. © 2002 Elsevier Science B.V. All rights reserved.

Keywords: 2-Propanol oxidation; Metal oxides; Turnover frequency; Active sites

1. Introduction

The intrinsic catalytic activity of different metal oxide catalysts can best be compared when expressed by their turnover frequency (TOF = molecules converted

fax: +1-610-758-6555.

per active surface site per second) [1]. To determine the TOF, it is necessary to quantify the number of active surface sites on the metal oxide catalyst. Several approaches have been proposed to quantify the active surface sites. One common approach is O_2 chemisorption [2–10], which involves reducing the catalyst surface with H_2 and reoxidation to determine the number of active surface sites by the amount of O_2 adsorbed. This is not a very accurate method since over

^{*} Corresponding author. Tel.: +1-610-758-4274;

E-mail address: iew0@lehigh.edu (I.E. Wachs).

⁰⁹²⁶⁻⁸⁶⁰X/02/\$ – see front matter © 2002 Elsevier Science B.V. All rights reserved. PII: S0926-860X(02)00325-3

reduction of the metal oxide surface can usually take place. Other methods involve the adsorption of CO_2 and NH_3 . CO_2 and NH_3 do not measure all the surface sites. CO_2 only adsorbs on basic OH groups on the surface and NH_3 only adsorbs on Lewis and Bronsted acid sites. Furthermore, the above methods are unable to distinguish between surface acidic and redox sites.

The adsorption and reaction of alcohols on metal oxide catalysts has been used as a chemical probe reaction for many years. Alcohol reactions have been studied extensively using temperature programmed decomposition (TPD), steady-state kinetic studies, in situ spectroscopy, microcalorimetry and many ultra-high vacuum surface science studies as cited by Rekoske and Barteau [11]. Isopropanol decomposition has long been considered as a chemical probe reaction for surface acid-base properties [12]. Isopropanol undergoes dehydration to give propylene on acidic surface sites and dehydrogenation via a concerted mechanism on adjacent acidic and basic surface sites to give acetone. Ai and Suzuki were the first to correlate various acidic and basic properties of metal oxide catalysts with their rates of dehydration and dehydrogenation of isopropanol [12]. Similar to methanol and ethanol, isopropanol also undergoes a bimolecular reaction caused by the coupling of two surface isopropoxide species to give isopropyl ether on acidic surface sites. However, formation of ether is minimized in the presence of oxygen according to previous studies [11]. The oxidation and decomposition reactions are analogous, since the only role of oxygen is to prevent the reduction of the metal oxide surface. The partial oxidation of alcohols on TiO2, CuO and Co3O4 follows a Mars-van Krevelen mechanism, i.e. zero-order with respect to oxygen, which suggests that lattice oxygen, rather than gas phase oxygen, is directly involved in metal oxide catalysts [11,13,14]. Decomposition studies have indicated that at sufficiently high partial pressures of isopropanol the reaction rate also becomes pseudo zero-order with respect to isopropanol [15]. On niobium oxide, Ouquor et al. found the reaction to be zero-order with respect to isopropanol when the partial pressure of isopropanol exceeded 2 kPa [15].

The chemisorption and reaction of isopropanol on some metal oxides have been extensively studied. One of the most commonly studied oxides is TiO_2 [11,16–20]. Isopropanol adsorption has also been employed as a method of measuring the surface titania

content in mixed titania-silica catalysts [21,22]. Zaki and coworkers have done in situ IR spectroscopy studies of isopropanol adsorption on Al₂O₃, CeO₂, TiO₂ ZrO₂ and HfO₂ [23,24]. Other metal oxides that have been extensively studied are ZnO [25,26] and MoO₃ [27]. All these investigations adsorbed isopropanol at room temperature and found that isopropanol adsorbs both dissociatively as a surface isopropoxide intermediate and as physisorbed isopropanol at room temperature. In some cases, also intact isopropanol was chemisorbed via coordinative bonding to the metal oxide surface. This coordinatively bonded isopropanol was also found on Y₂O₃ at up to 250 °C [28]. Upon evacuation most of the physisorbed isopropanol desorbed leaving only the surface isopropoxide species and the coordinatively bonded isopropanol. Dehydroxylated surfaces dissociated isopropanol to give isopropoxide species and surface hydroxyls. The hydroxyl species desorbed as water upon heating to sufficiently high temperatures. The surface isopropoxide species underwent further C-H bond scission at higher temperatures to give acetone. Two kinds of surface isopropoxide species were observed on metal oxide catalysts. One of the surface alkoxides is terminally bonded to a single cation and the other is bridge bonded to two cations. Hussein and Gates [28] propose that the bridge bonded species yield propylene and the terminal species give acetone. The surface reactions to the acetone and propylene are shown below:

$$(CH_3)_2 CHOH + M_{(s)}^{n+} + O_{(s)}^{2-}$$

$$\rightarrow (CH_3)_2 CHO^- \cdots M_{(s)}^{n+} + OH_{(s)}^-$$
(1)

$$(CH_3)_2 CHO^- \cdots M_{(s)}^{n+} + OH_{(s)}^-$$

 $\rightarrow (CH_3)_2 C=O + H_2 + O_{(s)}^{2-} + M_{(s)}^{n+}$ (2)

$$O^{2-} \cdots HCH_{2-}(CH_{3})CH-HO \cdots M^{n+}_{(s)}$$

$$\rightarrow CH_{3}CH=CH_{2} + M^{n+}-OH_{(s)} + HO^{-}_{(s)}$$
(3)

where M^{n+} is the positive metal cation to which the surface isopropoxide species are bonded.

One of the objectives of the present investigation is to determine the number of active surface sites per m^2 (N_s) and also the isopropanol oxidation turnover frequencies on the various metal oxide catalysts. Isopropanol can distinguish between acidic and redox surface sites as discussed above, unlike most other D. Kulkarni, I.E. Wachs/Applied Catalysis A: General 237 (2002) 121-137

common probe molecules such as O₂, CO and H₂. Isopropanol was adsorbed on the metal oxides at an elevated temperature of 110 °C in order to minimize the physically adsorbed isopropanol. Methanol chemisorption studies have shown that the physisorbed methanol desorbs <100 °C [29,30]. On alumina it was observed that the hydrogen bonded alcohol molecules are partially desorbed by 100 °C and completely desorbed along with the decomposition of surface alkoxide species at 200 °C [23].

Another objective of the study was to determine the isopropanol oxidation activity and selectivity of the various metal oxide catalysts as well as their apparent activation energies towards the different reaction products. The number of active surface sites data along with oxidation reactivity data allows quantitative determination of the TOFs of the pure metal oxide catalysts, and comparison of their inherent catalytic properties.

Temperature programmed decomposition (TPD) was used to determine the decomposition temperature of the surface isopropoxide species from the various metal oxide surfaces. The scission of the C–H bond on the α -carbon atom is known to be the rate-determining step in isopropanol reactions and, consequently, is an important parameter for fundamentally understanding the catalytic reaction characteristics [11,15].

2. Experimental

2.1. Catalyst synthesis

The bulk metal oxide catalysts used in the present study were purchased as high purity commercial oxides or oxides prepared by the decomposition of their corresponding hydroxides or metal salts as shown in Table 1. The pre-treatment conditions were obtained from the Handbook of Chemistry and Physics [31]. The purity of the commercial metal oxides is mentioned in Table 1 and that of the precursors is mentioned by Briand and Wachs [32].

2.2. Bet surface area

The BET surface area of each sample was determined by nitrogen adsorption/desorption isotherms on a Quantasorb surface area analyzer (Quantachrome

Table 1				
Preparation	of bulk	metal	oxide	catalysts

Oxide catalyst	Method of preparation			
MgO	MgCO ₃ , calcined at 350 °C for 3 h, Aldrich			
CaO	CaCO ₃ , calcined at 350 °C for 3 h, Aldrich			
BaO	Ba(ClO ₄) ₂ ·3H ₂ O, calcined at 400 °C for 3 h,			
	Aldrich			
Y_2O_3	Alfa Aesar, 99.999%			
La ₂ O ₃	Alfa Aesar, 99.999%			
TiO ₂	Degussa P-25			
ZrO_2	Degussa			
HfO_2	Alfa Aesar, 99.9%			
CeO ₂	Engelhard			
V_2O_5	NH ₄ VO ₃ , calcined at 450 °C for 3 h, Alfa Aesar			
Nb_2O_5	Niobium Products Company			
Ta_2O_5	H.C. Starck Company			
Cr_2O_3	Alfa Aesar, 99.997%			
MoO ₃	(NH ₄)Mo ₇ O ₂₄ ·4H ₂ O at 300 °C for 5 h, Alfa Aesar			
WO ₃	H ₂ WO ₄ , calcined at 400 °C for 48 h, Aldrich			
Mn ₂ O ₃	Mn(OOCCH ₃) ₂ , calcined at 250 °C, overnight,			
	Alfa Aesar			
Fe ₂ O ₃	Alfa Aesar, 99.9%			
CO_3O_4	Aldrich			
Rh ₂ O ₃	Rh(NO ₃) ₂ , calcined at 300 °C for 4 h, Johnson			
	Mathey			
NiO	Ni(OH) ₂ , calcined at 230 °C, overnight, Alfa Aesar			
PdO	$Pd(NO_3)_2$, calcined at 300 °C for 4 h, Johnson			
	Mathey			
PtO	Pt(NH ₃) ₄ Cl ₂ , calcined at 400 °C for 4 h,			
	Johnson Mathey			
CuO	Cu(NO ₃) ₂ ·3H ₂ O, calcined at 200 °C for 48 h,			
	Alfa Aesar			
Ag_2O	Alfa Aesar, 99.9%			
Au_2O_3	Au(OH) ₂ calcined at 200 °C for 48 h, Alfa Aesar			
ZnO	Aldrich, 99.97%			
Al ₂ O ₃	Englehard			
Ga_2O_3	Alfa Aesar, 99.999%			
In_2O_3	Alfa Aesar, 99.997%			
SiO ₂	Cabosil EH-5			
SnO ₂	Aldrich, 99.97%			
Bi_2O_3	Bi ₂ (C_2O_4) ₃ at 300 °C for 3 h, Aldrich			
D 12 O 3	512(C2O4)3 at 500 C 101 511, Aluticit			

Corporation, Model OS-9) using a 3:7 ratio of N_2 :He mixture. Typically, 0.2–0.3 g of sample was used for the measurement and the sample was outgassed at 250 °C prior to N_2 adsorption.

2.3. XPS analysis

XPS analysis was performed on active metal oxides of IB group (Cu, Ag, Au) to determine the presence of surface impurities. A Scienta model ESCA-300 X-ray photoelectron spectrometer was used for the analysis.

2.4. TPR-H₂

TPR-H₂ studies done on similar samples have been published previously [33]. The T_{onset} reduction value is plotted against the TOFs (redox) in Fig. 2.

2.5. Isopropanol chemisorption

The number of active surface sites for isopropanol chemisorpiton, were determined using a Cahn TGA microbalance (Model TG-131) coupled with a PC for temperature control, weight monitoring and data collection. A flow diagram of the set-up can be found in a prior publication [30]. The system allowed for a controlled flow of high purity gases: air during pre-treatment, a mixture of isopropanol and helium for adsorption phase and helium for the temperature programmed desorption phase. The following experimental procedure was employed. A weighed amount of catalyst was loaded into the TGA. The sample was initially heated to 350° for 1 h in flowing air (9.5 ml/ min; ultra high purity; air gas) and helium (80 ml/min; ultra high purity: air gas) in order to remove adsorbed moisture and possible carbonaceous residues. The samples were then cooled to 110 °C in flowing helium (80 ml/min). Isopropanol was adsorbed on the catalyst from a stream of flowing (CH₃)₂CHOH (2000 ppm)/He. The decomposition temperature of the surface decomposition species was determined by ramping up the temperature after isopropoxide adsorption at a constant rate of 10°C/min until 500 °C and monitoring the derivative of the weight loss.

Adsorption at temperature <110 °C results in co-adsorption of physically adsorbed molecular isopropanol along with surface isopropoxide species. At temperatures significantly >110 °C, the surface isopropoxide species decomposed yielding reaction products. Therefore, 110 °C was chosen as the adsorption temperature since it minimized physisorption and optimized the dissociative chemisorption of isopropanol. A low isopropanol partial pressure (2000 ppm) was used in order to minimize the physically adsorbed isopropanol due to its condensation on catalyst pores. Adsorption on some very active metal oxides (PtO, PdO, Ag₂O, Au₂O₃) catalysts was carried out at lower temperature (50 °C) due to the fact that the isopropoxide species decomposed at temperatures significantly <110 °C and that the precious metal catalysts have a tendency to reduce. Chemisorption was carried out on Fe₂O₃ and TiO₂ at 50 and 100 °C and the number of active surface sites for the active metal oxides was corrected to 110 °C.

2.6. Isopropanol oxidation

Isopropanol oxidation was used to determine catalytic reactivity and selectivity of the various metal oxides. The reaction was carried out in an isothermal fixed-bed differential reactor made of pyrex glass. The glass tube reactor had an inner diameter of 3.8 mm. Approximately 40 mg of the catalyst was tested for its isopropanol activity and selectivity at varying temperatures and at about atmospheric pressures (1.3 bar). The flow of oxygen and helium was controlled with two Brooks mass flow controllers (Brooks Model No. 5890 D). The gases were then passed through a saturator with isopropanol maintained at 8.6 °C. The ratio of the gases were found to be $\sim 2:13:85$ for CH₃CH₂CHOH:O₂:He, respectively. The reaction products and isopropanol conversion were determined by using an online gas chromatograph (HP 5890 Series II) equipped with TCD and FID detectors. A CP-sil 5CB column was connected to the FID and a Carboxene 1000 45/60 was connected in parallel to the TCD. Each catalyst was pretreated by heating in a mixture of He and O₂ at 350 °C for half an hour and then cooled in He/O2 mixture to room temperature.

The reaction temperature was increased gradually in the range of 80 °C after initial activity was seen from a catalyst. The rate of formation of the different products was expressed as the catalytic activity (μ mol/m² s). The selectivity was expressed in terms of mole fractions of product and was the ratio of the yield of specific product to that of the total isopropanol converted. The GC was calibrated with specific gas composition of 0.5% isopropanol, 0.1% each of acetone, isopropyl ether and propylene, with the balance helium (air gas). The relative molar responses were found to be 1.098 for acetone, 0.979 for propylene and 0.434 for isopropyl ether with the response to isopropyl alcohol taken as 1.

3. Results

3.1. BET surface area measurements and XPS analysis

The surface areas of the pure metal oxide catalysts are given in Table 2. The catalysts commonly used as supports show high surface areas (Al₂O₃, CeO₂, SiO₂, TiO₂, ZrO₂, Nb₂O₅). The commercially purchased catalysts had a low surface area with the exception of Fe₂O₃, Ga₂O₃ and Y₂O₃, which had comparatively high areas. Most of the active metal oxides (PtO, CuO, Ag₂O, Au₂O₃, V₂O₅) had low surface areas.

Table 2 BET surface area and $-\Delta H_{\rm f}$ for metal oxide formation per oxygen atom

Oxide	Surface area	$-\Delta H_{\rm f}$ (298 K,
catalyst	(m ² /g)	kcal/mol)
MgO	23	143.8
CaO	20	151.7
BaO	2	133
Y_2O_3	17	152
La_2O_3	5	179.7
TiO ₂	50	107
ZrO ₂	39	128.3
HfO ₂	2	135.5
CeO ₂	33	130
V_2O_5	4	74.6
Nb ₂ O ₅	55	100
Ta ₂ O ₅	4	97.2
Cr_2O_3	21	89.7
MoO ₃	3	60.1
WO ₃	15	65.2
Mn_2O_3	9	76.5
Fe ₂ O ₃	21	66.1
Co ₃ O ₄	3	49
Rh ₂ O ₃	11	22.7
NiO	43	58.4
PdO	17	20.4
PtO	2	10
CuO	1	38.5
Ag ₂ O	1	6.95
Au ₂ O ₃	2	-3.66
ZnO	9	83.36
Al_2O_3	180	133.3
Ga ₂ O ₃	18	86.6
In ₂ O ₃	3	74
SiO ₂	300	101.5
SnO ₂	8	69
Bi ₂ O ₃	4	45.7

Metal oxides of the IB group (CuO, Ag_2O , Au_2O_3) exhibited high activity. An XPS analysis was carried out to determine surface impurities. The XPS analysis of CuO revealed the surface to be primarily CuO with traces of C and N. The surface of Ag_2O was mostly

Ag₂O with traces of C and Na. XPS analysis of the Au₂O₃ revealed the surface to be mostly Au₂O₃ with trace amounts of Au metal, Na, Cl and C. No traces of any other active metals like Pt or Pd were found in any of the oxides investigated. The high activity for isopropanol partial oxidation seen from IB metal oxides is entirely due to the metal oxide surface.

3.2. Isopropanol chemisorption and decomposition temperatures

On a dehyroxylated surface at 110°C, the dissociative adsorption of isopropanol is the predominant process and results in the formation of surface isopropoxide species and surface hydroxyl species. The various metal oxide catalysts studied and the corresponding number of active surface sites are given in Table 3. The active surface site density for surface isopropoxide species on metal oxides (N_s) is expressed in μ mol/m². This is calculated from the weight gain of the sample after adsorption of isopropanol for 1 h at 110°C, which showed saturation of the weight gain. For every two molecules of isopropanol dissociatively adsorbed, one molecule of water leaves the surface [27]. Therefore, to calculate the μ mol of isopropoxide species adsorbed, the weight gain in µg is divided by 51.

Chemisorption on a few metal oxides was carried out at a lower temperature, 50 °C, due to their higher reactivity, since these catalysts exhibited reactivity <110 °C (Au₂O₃, Ag₂O, PtO, PdO, Rh₂O₃). Also Ag₂O, Au₂O₃, PtO and CuO could become reduced at 110 °C. To ensure the accurate N_s measurements on these oxides the temperature has to be lowered. In order to account for the additional weight gained by the catalyst due to increase in physisorption at a lower temperature, a correction factor of 0.9 was obtained by comparing the adsorption of the Fe₂O₃ and TiO₂ at 110 and 50 $^{\circ}$ C, respectively. The corrected values are also shown in Table 3. It was observed that for chemisorption at temperatures slightly >110 °C, the amount of isopropanol adsorption did not vary significantly.

Table 3 Number of active surface sites on oxide catalyst

Oxide catalyst	No. of active sites	Oxi
	$(\mu mol/m^2)$	
MgO	8.9	Mg
CaO	2.7	CaC
BaO	0.7	BaG
Y_2O_3	3.1	Y ₂ 0
La ₂ O ₃	5.3	La ₂
TiO ₂	3.2	TiC
ZrO ₂	2.6	ZrC
HfO ₂	3.1	HfC
CeO ₂	2.5	CeO
V_2O_5	1.6	V ₂ 0
Nb ₂ O ₅	2.0	Nb ₂
Ta ₂ O ₅	3.6	Ta ₂
Cr ₂ O ₃	0.7	Cr ₂
MoO ₃	1.2	Mo
WO ₃	0.7	WC
Mn_2O_3	2.6	Mn
Fe ₂ O ₃	7.9	Fe ₂
Co ₃ O ₄	3.9	Co3
Rh ₂ O ₃	2.7 (2.4) ^a	Rh ₂
NiO	2.8	NiC
PdO	8.3 (7.5) ^a	PdC
PtO	2.1 (1.9) ^a	PtO
CuO	4.3 (3.9) ^a	Cu
Ag ₂ O	5.8 (5.2) ^a	Ag
Au ₂ O ₃	36.5 (33) ^a	Au
ZnO	1.7	ZnO
Al ₂ O ₃	2.8	Al ₂
Ga ₂ O ₃	3.4	Ga ₂
In ₂ O ₃	2.0	ln_2
SiO ₂	0.5	SiO
SnO ₂	2.1	SnC
Bi ₂ O ₃	2.0	Bi ₂

^a Values corrected for adsorption at 110 °C.

The average active surface site density for isopropanol adsorption on metal oxide surface was found to be $\sim 2-4 \,\mu \text{mol/m}^2$. Some of the active metal oxides possessed a higher active site density. Many of the basic metal oxides exhibited a lower value than would be expected from methanol chemisorption studies [33], since their surfaces have been dehydroxylated during the pre-treatment. SiO₂, Cr₂O₃, WO₃ and BaO show a somewhat lower active surface site density. SiO₂ is extremely unreactive and has a low N_s in spite of having a high surface area. The density of the active surface sites was reproducible within 0.3 μ mol/m².

In order to determine the decomposition temperature of the surface isopropoxide species, a TPD

Oxide catalyst	Surface isopropoxide decompostion		
	temperature (°C)		
MgO	230		
CaO	238		
BaO	225		
Y_2O_3	240		
La ₂ O ₃	328		
TiO ₂	265		
ZrO ₂	280		
HfO ₂	295		
CeO ₂	190		
V_2O_5	170		
Nb ₂ O ₅	225		
Ta ₂ O ₅	272		
Cr ₂ O ₃	190		
MoO3	170		
WO ₃	200		
Mn_2O_3	195		
Fe ₂ O ₃	231		
Co ₃ O ₄	203		
Rh ₂ O ₃	140		
NiO	187		
PdO	64		
PtO	47		
CuO	262		
Ag ₂ O	83		
Au ₂ O ₃	49		
ZnO	250		
Al ₂ O ₃	222		
Ga ₂ O ₃	210		
ln_2O_3	255		
SiO ₂	356		
SnO ₂	219		
Bi ₂ O ₃	230		

Table 4 Surface isopropoxide decomposition temperature (T_d)

experiment was also conducted after the isopropanol chemisorption experiment in the TGA apparatus. The surface isopropoxide decomposition temperatures on the various metal oxides are listed in Table 4.

Most of the catalysts showed an extremely high selectivity towards acetone or propylene. Consequently, it was possible to determine the decomposition temperature of the surface species that is most active. The decomposition temperatures of the surface isopropoxide intermediates are given in Table 4. PtO has the lowest isopropoxide decomposition temperature, $\sim 50 \,^{\circ}$ C among pure redox catalysts compared to La₂O₃, whose decomposition temperature is in excess of 300 $\,^{\circ}$ C. In general the precious metal oxides had a low decomposition temperature ($\sim 50 - 120 \,^{\circ}$ C). On the

other hand, most of the acidic catalysts had their decomposition temperature in the range of 150-300 °C. Most of the metal oxide catalysts had desorption peaks showing a normal distribution skewed slightly towards higher temperature. The peak width at half height was in the range of 25–40 °C for most catalysts. The peak widths at half height could not be determined for the very active precious metal oxides (PtO, Au₂O₃).

3.3. Steady-state isopropanol oxidation selectivity and TOF

The temperature range in which each of the metal oxides was tested for isopropanol oxidation is presented in Table 5. The selectivity to acetone, propylene

Table 5

Temperature range in which the catalysts were tested for isopropanol oxidation

Catalyst oxide	Temperature range (°C)
MgO	175–255
CaO	200–255
BaO	185–270
Y_2O_3	205–250
La_2O_3	260-300
TiO ₂	235–300
ZrO ₂	260–305
HfO ₂	265–310
CeO ₂	200
V_2O_5	135–190
Nb ₂ O ₅	200–245
Ta ₂ O ₅	230–290
Cr ₂ O ₃	190–260
MoO ₃	135–175
WO ₃	175–210
Mn_2O_3	125–200
Fe ₂ O ₃	160–245
Co ₃ O ₄	200–240
Rh ₂ O ₃	125–200
NiO	135–200
PdO	40-70
PtO	40-80
CuO	200–280
Ag ₂ O	100–125
Au ₂ O ₃	40-60
ZnO	240-290
Al ₂ O ₃	190–220
Ga ₂ O ₃	190–217
In_2O_3	200–230
SiO ₂	300-400
SnO ₂	195–245
Bi ₂ O ₃	195–285

Table 6					
Isopropanol	oxidation	turnover	frequencies	(TOFs)	at 200 °C

Catalyst oxide	TOF (s^{-1})		
	Redox	Acidic	
MgO	0.004		
CaO	0.0098	_	
BaO	0.28	_	
Y_2O_3	0.0098	_	
La ₂ O ₃	0.0097	_	
TiO ₂	0.00029	0.0002	
ZrO ₂	-	6.50E-07	
HfO ₂	-	0.00027	
CeO ₂	0.01	_	
V ₂ O ₅	0.018	18	
Nb ₂ O ₅	-	0.001	
Ta ₂ O ₅	-	0.0008	
Cr ₂ O ₃	0.054	_	
MoO3	-	3.6	
WO ₃	-	0.21	
Mn ₂ O ₃	0.12	_	
Fe ₂ O ₃	0.023	0.011	
Co ₃ O ₄	0.031	_	
Rh ₂ O ₃	0.089	_	
NiO	0.063	_	
PdO	0.26	_	
PtO	110	_	
CuO	0.13	_	
Ag ₂ O	0.75	_	
Au ₂ O ₃	29	_	
ZnO	0.15	_	
Al ₂ O ₃	_	0.022	
Ga ₂ O ₃	_	0.031	
In_2O_3	0.2	0.00044	
SiO ₂	_	0.0011	
SnO ₂	0.028	5.30E-05	
Bi ₂ O ₃	0.083	-	

and diisopropyl ether production during isopropanol oxidation over the various metal oxide catalysts are presented in Table 6. The activities of the metal oxides to the acidic and redox products are extrapolated to 200 °C. The apparent activation energies for isopropanol oxidation over the metal oxide catalysts are presented in Table 7. It is observed that the apparent activation energy is not affected by variations in temperature and that the limitations due to mass and heat transfer are absent. With the help of these tables it is possible to calculate the activities of the catalysts to propylene and acetone under differential conversion conditions (<10%). Almost all the catalysts showed a small range of temperature (<80 °C) in which the

Catalyst oxide	Redox		Acidic	
	E _{app} (kcal/mol)	$A_{\rm o} ~(\mu {\rm mol/m^2 s})$	E _{app} (kcal/mol)	$A_{\rm o} ~(\mu {\rm mol/m^2 ~s})$
MgO	11	2.90E+03	_	_
CaO	20	6.50E+07	_	_
BaO	10	8.95E+03	_	_
Y_2O_3	6	1.45E + 01	_	_
La ₂ O ₃	10	2.41E+03	_	-
TiO ₂	29	3.70E+10	37	1.40E + 14
ZrO_2	_	_	60	2.30E+22
HfO ₂	_	_	35	1.00E+13
CeO ₂	_	_	_	_
V ₂ O ₅	19	2.40E+08	53	1.14E + 26
Nb ₂ O ₅	_	_	37	2.50E+14
Ta ₂ O ₅	_	_	30	1.40E+11
Cr ₂ O ₃	12	1.54E + 04	_	_
MoO ₃	_	_	24	5.10E+11
WO ₃	-	-	29	4.34E+12
Mn_2O_3	8	2.01E+03	-	_
Fe ₂ O ₃	8	8.50E+02	28	4.50E+11
Co ₃ O ₄	14	2.60E+05	-	_
Rh ₂ O ₃	9	2.40E+03	_	-
NiO	11	2.77E+04	_	-
PdO	9	3.61E+04	-	_
PtO	_	_	_	-
CuO	11	1.11E+05	-	_
Ag ₂ O	13	3.30E+06	_	-
Au ₂ O ₃	-	_	-	_
ZnO	17	3.07E+06	_	-
Al ₂ O ₃	_	_	22	8.25E+08
Ga ₂ O ₃	_	_	25	3.3E+10
In ₂ O ₃	19	2.43E+07	25	3.00E+08
SiO ₂	_	_	11	3.70E+07
SnO ₂	23	3.40E+09	74	3.3E+30
Bi ₂ O ₃	10	4.40E+03	_	_

Apparent activation energies for redox and acidic reactions during isopropanol oxidation

conversion changed from 0 to >10%. PtO, Au₂O₃, Ag₂O, PdO and Rh₂O₃ are active at temperature <125 °C. The alkali metal oxides MgO, CaO, SrO and BaO show initial activity in the range of around 175–225 °C. Most of the metal oxides yielding acidic products, WO₃, V₂O₅, Ga₂O₃ and MoO₃ are active in the range of 170–200 °C. La₂O₃ and SiO₂ were extremely inactive with SiO₂ reacting >300 °C.

Fe₂O₃, MoO₃, Ga₂O₃, WO₃ and V₂O₅ produced significant quantities of isopropyl ether along with propylene. Ether is formed by a bimolecular reaction on acidic sites of the metal oxide catalysts. Ru_2O_3 and SeO₂ were previously observed to volatilize and, thus, were not investigated [33].

The apparent activation energies vary significantly across the various metal oxides: 5 kcal/mol for Y₂O₃ to 25 kcal/mol for Fe₂O₃ towards redox product formation, acetone, and 21 kcal/mol on Al₂O₃ to 75 kcal/ mol on SnO₂ towards acidic product formation. Determination of activation energies for CeO₂ was not possible due to rapid deactivation or, as in the case of SiO₂, due to the formation of cracking products. The E_{app} was determined from the slope of the oxidation activity at different temperatures for each of the oxides investigated. The curve fit had a R^2 of >0.9 for all cases and higher than 0.95 for many of the oxides.

The TOFs were calculated by dividing the extrapolated activity data to 200 °C by the total number

Table 7

of active surface sites. Much of the previously published work in isopropanol reaction literature is at 200 °C [11,17,18,34]. The TOFs towards redox products are seen to vary over six-orders of magnitude. PtO is the most active (10^2 s^{-1}) and TiO₂ the least active (10^{-4} s^{-1}) . TOFs of acidic catalysts vary over eight-orders of magnitude.

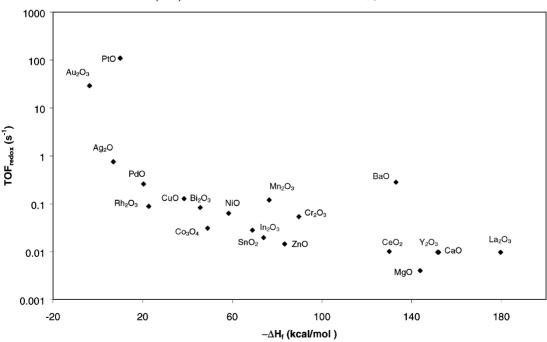
3.4. TOF correlations

The isopropanol oxidation TOFs to acetone are plotted against the bulk heat of formation of the metal oxide normalized per oxygen atom in Fig. 1. The heats of formation were obtained from [35,33]. There is a correlation for the TOF redox with $\Delta H_{\rm f}$. At low $\Delta H_{\rm f}$ values, the lower the heat of metal oxide formation, the more active the metal oxide catalyst. However, for intermediate and higher $\Delta H_{\rm f}$ values, the TOFs are essentially constant. The redox TOFs versus the $T_{\rm onset}$ of TPR-H₂ is plotted in Fig. 2 and there does not appear to be any trend. The TOF versus the surface isopropoxide decomposition temperature plot in Fig. 3 reveals a weak trend in the case of the redox TOFs. At low T_d values (<150 °C) the TOFs (redox) decreases with increasing decomposition temperature of the surface isopropoxide intermediates. However, for moderate (175–275 °C) and high T_d values (>300 °C) the TOFs (redox) is essentially constant. Redox selectivities are plotted against the corresponding TOFs, in Fig. 4. The selectivity was found to be independent of the TOFs for redox sites. The plot of $\ln(A_o)$ versus E_{app} for redox as well as acidic sites is almost a straight line, Figs. 5 and 6. Precious metal oxides, Au₂O₃ and PtO have not been included in the graphs. The very active and the very inactive oxides tend to deviate from the straight line.

4. Discussion

4.1. In situ Raman studies

The above results reveal the qualitative and quantitative nature of the pure metal oxide surfaces towards



TOF_(Redox) vs. - AH_f of Metal Oxide Formation / Oxygen Atom

Fig. 1. Semi-log plot of TOF_{redox} vs. heat of formation of bulk oxide catalysts.

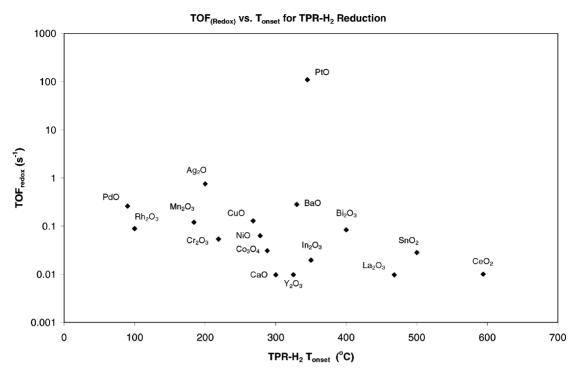
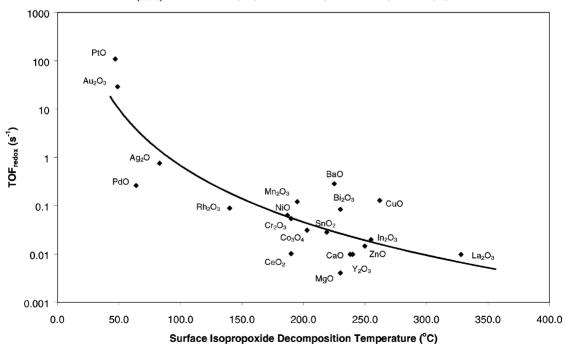


Fig. 2. Semi-log plot of TOF_{redox} vs. Tonset TPR-H₂ reduction of bulk oxide catalysts.



 $TOF_{(Redox)}$ vs. Surface Isopropoxide Decomposition Temperature (T_d)

Fig. 3. Semi-log plot of $\text{TOF}_{\text{redox}}$ vs. surface isopropoxide decompostion temperature.

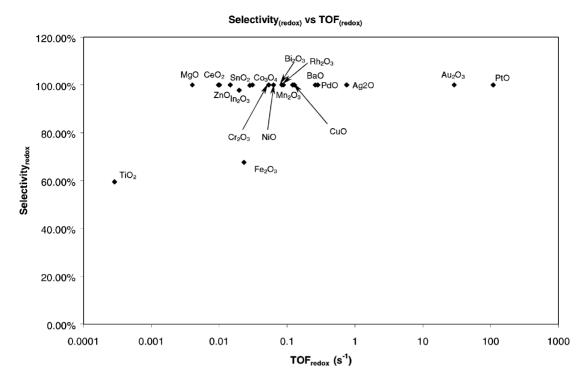


Fig. 4. Plot of selectivity_{redox} vs. semi-log TOF_{redox}.

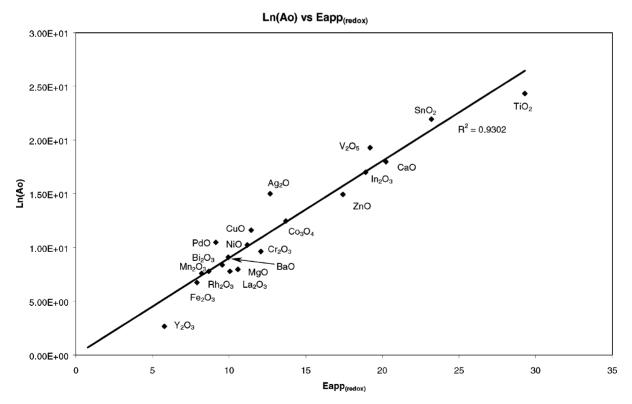
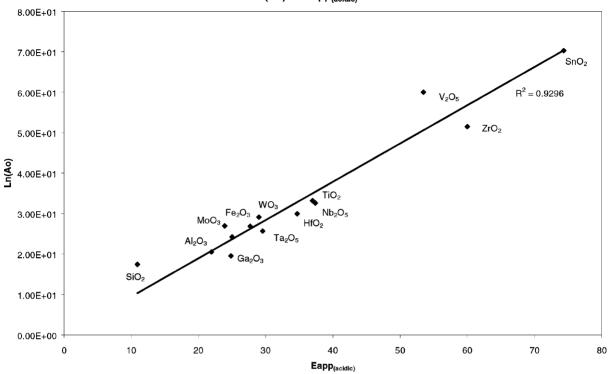


Fig. 5. Plot of $ln(A_0)$ vs. $E_{app, redox}$.



Ln(Ao) vs Eapp_(acidic)

Fig. 6. Plot of $\ln(A_0)$ vs. $E_{app, acidic}$.

isopropanol partial oxidation. Metal oxides with low values of bulk $-\Delta H_{\rm f}$ (Rh₂O₃, PdO, PtO, Au₂O₃, Ag₂O and CuO), are suspected to undergo bulk reduction. However, previous methanol oxidation studies on Rh₂O₃, PdO and PtO with in situ Raman spectroscopy revealed that the surface of these metals remains oxidized under reaction conditions [36-38]. Similar results were obtained from in situ Raman spectroscopy studies during methanol oxidation on polycrystalline Ag [39–41] and X-ray absorption spectroscopy during methanol oxidation over Cu [40,41] where the surfaces were found to be Ag₂O and CuO, respectively. There are no such studies in literature on the oxidation state of Au₂O₃ during oxidation reactions. The unusually high number of surface sites on Au₂O₃, along with its extremely high activity and negative heat of formation suggests that there is some surface reduction of Au₂O₃. Isopropanol and methanol undergo a very similar surface reaction process, the OH group of the alcohol undergoes dissociative chemisorption and subsequent breaking of the α -C–H bond results in the reaction products. Thus, it can be concluded that the other metal oxide surfaces remain essentially oxidized in the present study during isopropanol oxidation. Unlike the present study, where O₂ is in significant excess (13:2 ratio of O₂:CH₃CHOHCH₃), most of the previous studies were carried out with methanol in excess or with stoichometric amounts (1:1 ratio O₂:CH₃OH). This further supports the conclusion that excess O₂ ensures that the all other metal oxide surfaces remain completely oxidized under the present reaction conditions.

4.2. Number of active sites (N_s)

Quantifying the number of active surface sites on the metal oxide catalysts with isopropanol chemisorption is ideal for isopropanol oxidation since both chemisorption and oxidation proceed via the same surface isopropoxide intermediate. Furthermore, the $N_{\rm s}$ values allow for the quantitative determination of the TOFs for isopropanol oxidation over the metal oxide catalysts. Cunnigham et al. [18], assumed an arbitrary value of one site for every $25 (\text{\AA})^2$, but pointed out the need for using an independent method for the determination of active surface site densities for the chemisorption of isopropanol on metal oxides than the conventional specific rates expressed per m^2 . Upon converting the N_s value obtained in this study into active sites per unit area, an average value of one site per $\sim 50 \,(\text{\AA})^2$ is obtained. Expressing rates per m² neglects the intrinsic differences in the active surface site density of the catalysts. There is a variation of an order of magnitude between the active surface site densities on MgO ($8.9 \,\mu mol/m^2$) and SiO₂ (0.5 μ mol/m²), which are the extreme values. $Au_2O_3(33 \,\mu mol/m^2)$ has uncommonly high number of active surface sites which can be attributed to the partial reduction of the oxide surface. Unless this difference is taken into consideration, there will be an error of an order of magnitude when comparing the TOFs between these two metal oxides.

Most of the catalysts in the present study possessed an active surface site density of around $\sim 2-4 \,\mu mol/$ m^2 . SiO₂ had a low N_s value due to its extremely low surface activity. Some of the catalysts have extremely low surface areas and errors in their determination can cause a significant error in the determination of the active surface site density on these catalysts. The unusually low N_s value on BaO could be attributed to this factor. The low number of active surface sites on the Cr₂O₃ catalyst may be due to stearic interactions on the catalyst surface. There was no periodic trend observed across the columns or down the rows. In general, the precious metal oxides had a higher N_s value (~5.5 μ mol/m²). The N_s values for isopropanol adsorption were smaller than the N_s values previously obtained for methanol adsorption on MgO, La₂O₃, Cr_2O_3 [33]. Since similar catalytic samples were used in both studies and the same experimental set-up was used for the BET measurements, the decrease in N_s value can be attributed to the larger size of the isopropanol molecule. In the methanol chemisorption study, the high number of active surface sites observed for MgO, were attributed to the formation of surface carbonates [33]. The high value on MgO for isopropanol chemisorption could be due to a similar phenomenon. Very few values for N_s were found

in literature. The value for TiO₂ from this study $(3.2 \,\mu \text{mol/m}^2)$ is comparable to the one found by Lusvardi et al. [16] (6.1 μ mol/m²) and Carrizosa and Munuera [19,20] (4.5 μ mol/m²). However, the number of surface sites observed on ZnO (1.5 μ mol/m²) is somewhat lower than that reported by Koga et al. [25] (6 μ mol/m²). The current active surface site measurement for MoO₃ (1.2 μ mol/m²) closely matches the value of Farneth et al. [27] (1.4 μ mol/m²). Farneth et al. also take into account the loss of one water molecule for every two isopropoxide species formed on the surface [27], which was demonstrated by using a molecular sieve to trap the desorbed water.

For supported metal oxide catalysts, the number surface metal oxide species are assumed to be the number of active sites, since they are completely dispersed on the surface of the oxide support [42]. For pure metal oxides and mixed bulk oxides, however, it is difficult to determine the number of active surface sites. On these oxides, it is necessary to determine the number of active surface sites with a molecule that can differentiate between the different sites and possesses similar stearic interactions upon adsorption as the actual reactant molecule. Measurements with CO, NH₃ and H_2/O_2 are inadequate since they are unable to distinguish between the nature of the various surface sites and possess different adsorption characteristics than the reactant molecule. Isopropanol undergoes surface reactions involving molecules with stearic interactions similar to the molecules involved in propane oxidation and could possibly be used as a probe molecule for determining the active surface sites for propane oxidation.

4.3. Isopropanol oxidation selectivities

Isopropanol oxidation yielded acetone, propylene and in some cases small amounts of isopropyl ether. By maintaining conversions <10%, heat and mass transfer limitations were minimized and the reaction was in the non-diffusional regime [15]. The product distribution under these conditions reflects the specific nature of the active surface sites since it minimizes secondary reactions. Low conversions minimize the complete oxidation of isopropanol on precious metal oxides. There has been some dispute in the literature about the reaction mechanism for propylene formation. Several researchers have proposed the oxidation of bridge bonded surface isopropoxide species [14]. while others have suggested coordinatively bonded and undissociated surface isopropanol for dehydration [24,28]. In either case, there is an oxygen interaction and, hence, there is an oxidation reaction. Most of the alkali metal oxides MgO, CaO, SrO and BaO yield pure redox products. Y₂O₃, La₂O₃, CeO₂, Cr₂O₃, Mn₂O₃, Co₃O₄, Rh₂O₃, NiO, PdO, PtO, CuO, Ag₂O, Au₂O₃, ZnO and Bi₂O₃ primarily yield redox products. Well-known acidic catalysts like Al₂O₃, Nb₂O₅, HfO₂, Ta₂O₅, WO₃ and Ga₂O₃ exhibited only acidic products. Fe₂O₃ and TiO₂ exhibit both acidic and redox sites, and very small amounts of redox products were found for V₂O₅, SnO₂ and In₂O₃. SiO₂ showed very low reactivity and at high temperatures yielded a number of products due to cracking reactions. There was no trend seen in the nature of the surface sites, acidic or redox, on the metal oxide catalysts and their position in the periodic table.

The results of the present study on TiO_2 are slightly different than those reported by Rekoske and Barteau [11], who observed higher selectivity to acetone (99%) on TiO₂ (anatase) with the partial pressure of isopropanol at approximately half the partial pressure used in this study and the conversion kept constant at 1% and 548 K. However, they found the selectivity to vary drastically with the partial pressure of oxygen. Niobium yielded only propylene, which is in agreement with observations by Ouqour et al. [15]. Cr_2O_3 and La_2O_3 yielded only acetone, which is in agreement with the published results of Gervasini and Auroux [34]. Most metal oxides that yielded basic and redox products with methanol oxidation (BaO, Cr_2O_3 , Mn_2O_3 , Co_3O_4 and Rh_2O_3) [33]; yielded only redox products with isopropanol oxidation. The acidic catalysts were previously found to be 100% selective for methanol oxidation [33] and similar results were found in the present study. V_2O_5 showed ~100% selectivity to acidic products in the present study, while for methanol oxidation it showed $\sim 90\%$ redox activity. Thus, each specific probe molecule possesses different sensitivity to acidic and redox surface sites.

4.4. TOFs for isopropanol oxidation

The TOFs on precious metal oxide catalysts are order of magnitudes higher PtO (10^2 s^{-1}) and Au₂O₃

 (10^{1} s^{-1}) when compared to the TOFs of alkaline metal oxides MgO (10^{-3} s^{-1}) . There is also a large variation between acidic TOFs with V₂O₅ (10^{1} s^{-1}) being the most active compared to ZrO₂ (10^{-7} s^{-1}) which is extremely inactive. There are very few TOF values for isopropanol oxidation published in the literature. The TOF values for acetone and propylene formation on TiO₂ obtained in this study, 2.9×10^{-4} and $2 \times 10^{-4} \text{ s}^{-1}$, respectively, are in agreement with the values reported in the literature 1.8×10^{-5} to 1.5×10^{-3} and $8.2 \times 10^{-4} \text{ s}^{-1}$ [11,18,34]. The TOF values were calculated by dividing the activity of TiO₂ at 200 °C in the various studies on TiO₂ with the N₈ obtained by Lusvardi et al. [16] for TiO₂.

In the present experimental studies, it was not possible to quantitatively determine the individual contributions of the surface redox sites and acidic sites. However, the effect of the selectivity on the TOFs would be expected to be negligible, since the TOFs vary by four- to five-orders of magnitude and most of the selectivities approached 100%. Furthermore, most of the metal oxide catalysts studied, were either purely acidic or purely redox in nature, and hence, did not involve selectivity considerations. It was previously mentioned that there are possible errors in the measurement of N_s due to the inaccuracy in measuring the BET values of low surface area oxides. However, these uncertainties do no affect the calculation of the TOF values because activities and N_s are both expressed per m² and the possible corresponding errors in BET value cancel out.

Most of the previous studies focused on decomposition of isopropanol on metal oxide catalysts in the absence of gas phase O₂. Rekoske and Barteau [11] studied the effect oxygen on the partial oxidation of isopropanol on titania. According to their investigation, the major effect of the addition of O_2 is the prevention of surface reduction. In addition, the presence of O₂ completely inhibits H₂ formation, leads to hydroxyl as well as H2O formation and oxidizes surface carbonaceous residue. In transient studies of photocatalytic oxidation of isopropanol on titania, Larson et al. [13] found that in excess of 1% oxygen the reaction is zero-order with respect to the oxygen partial pressure. In FTIR oxidation studies of isopropanol on Co_3O_4 by Finocchio et al. [14], it was concluded that the oxygen involved in the selective and non-selective oxidation of isopropanol is the "nucheophilic" lattice oxygen. Thus, the isopropanol oxidation mechanism follows the Mars-van-Krevelen mechanism.

The dehydration reaction on Nb₂O₅ studied by Ouqour et al. [15] was found to follow Langmuir– Hinshelwood kinetics

$$r_{\rm p} = k_{\rm p} \lambda_{\rm i} P_{\rm i} / (1 + \lambda_{\rm i} P_{\rm i}) \tag{4}$$

where r_p is the reaction rate, k_p the rate constant, λ_i the isopropanol equilibrium adsorption constant and P_i the partial pressure of isopropanol in the reactant stream. It was found that the reaction became zero-order with respect to isopropanol concentration >2 kPa. The operating partial pressure in the present study is a little in excess of 2 kPa. They also conclude that the surface reaction step involving α -C–H bond scission is the rate-determining step. Citing a number of studies, Gervasini and Auroux [34] also make the assumption that the isopropanol reaction is zero-order with respect to the isopropanol and oxygen partial pressures. This is in disagreement with Rekoske and Barteau [11] who suggested that reaction rate to acetone and propylene is one-half-order with respect to isopropanol partial pressure until partial pressures of 13.3 kPa. At sufficiently higher pressures, the surface becomes saturated and the reaction is zero-order with respect to the isopropanol partial pressure. However, unlike the present study, most of Barteau's work is performed under UHV on well-defined dehydroxlated metal oxide surfaces.

4.5. Apparent activation energy (E_{app})

The apparent activation energy values for isopropanol oxidation towards acetone are significantly lower than towards propylene. The E_{app} on metal oxides yielding only redox products was ~10 kcal/mol and is lower than the E_{app} to redox products for methanol oxidation (~20 kcal/mol) [43] because of the weaker C-H bond in the surface isopropoxide than in surface methoxide intermediate species. On oxides which yielded both redox and acidic products, $E_{\rm app, redox}$ was ~8 kcal/mol for Fe₂O₃ and 29 kcal/mol for TiO₂. The E_{app} to acidic products varied over a wide range from 74 kcal/mol on SnO₂ to 22 kcal/mol on Al₂O₃. SiO₂ showed an uncommonly low E_{app} value towards propylene formation (11 kcal/mol), which is probably associated with the formation of multiple cracking products.

The apparent activation energy values and TOFs from various groups were compared with the values obtained in this study. Rekoske and Barteau [11] obtained a value of E_{app} of 17 kcal/mol for dehydrogenation and 31 kcal/mol for dehydration over TiO₂. In this study for TiO₂, the E_{app} values towards acetone and propylene formation were found to be 29 and 37 kcal/mol, respectively. These values compare well with other values for TiO₂ in literature (26 kcal/mol to redox products and 35 kcal/mol to acidic products) [17,18]. There does not seem to be a strong agreement between the E_{app} values obtained by Gervasini and Auroux [34] for all the oxides studied. This group used similar conditions except for the much higher contact times in the reactor.

4.6. Correlations

Plotting the TOFs versus various bulk parameters and surface parameters can provide a better fundamental understanding of the intrinsic dependence of the reaction. The plot of TOFs (redox) versus the bulk heat of formation of the metal oxides does show a weak trend (Fig. 1). For low bulk $-\Delta H_{\rm f}$ values, the TOFs (redox) decrease rapidly and then decreases very slightly at higher $-\Delta H_{\rm f}$ values. The lack of a strong trend for TOFs (redox) versus bulk $-\Delta H_{\rm f}$ is not unexpected since the rate-determining step is the breaking of the α -C–H bond of the surface isopropoxide species to give acetone [15]. In the presence of oxygen there is little surface reduction and, hence, there are no limitations of oxygen diffusion from the bulk lattice. The reaction activity, which is a surface dependent phenomenon, is not inherently related to the bulk property of the metal oxide catalytic material.

Temperature programmed reduction (TPR) studies with H_2 indicate the ease of oxygen removal from the bulk metal oxide catalysts. Plotting the TOFs versus TPR-H₂ onset temperatures demonstrates that no correlation exists between these parameters. The onset reduction temperature of the metal oxide surface during TPR-H₂ can be limited by the rate of H₂ dissociation or by the rate of surface hydroxyl formation to H₂O, which may depend on the nature of the specific metal oxide. Plots of TOFs (redox) versus TPR-H₂ onset reduction temperatures (Fig. 2) reveal the unsuitability of correlating a surface property with a bulk property. Unlike the reduction process, isopropanol undergoes dissociative adsorption on most catalyst surfaces, even at room temperature, to give surface isopropoxide and hydroxyl species [16,23,24,27]. The temperature at which these isopropoxide species can undergo further oxidation to give acetone or propylene determines the formation of products. It is suggested that for the dehydration reaction the bridge-bonded isopropoxide species are more stable and, hence, undergo oxidation at higher temperatures to lose a hydrogen atom [28], which leads to the formation of water along with propylene.

The plot of isopropanol oxidation TOFs (redox) versus the decomposition temperatures of the surface isopropoxide species (Fig. 3) shows a reasonable trend. A strong inverse trend is seen for very reactive surface isopropoxide species, but for less reactive surface isopropoxide species the decomposition temperature does not have a significant effect on the TOF of the oxide catalyst. Plot of isopropanol TOFs versus surface isopropoxide decomposition temperatures correlate two surface properties since both TOF and isopropoxide decomposition are surface parameters. This overcomes the limitations of comparing surface properties with bulk properties.

There have been few investigations into the relationship between reaction selectivity and activity across various metal oxide catalysts [34,17]. No trend is seen in Fig. 4 since most of the metal oxide catalysts exhibited a 100% selectivity to either acidic or redox products independent of the TOF, even though the TOFs varied by many orders of magnitude. There is a general belief in literature that extremely active metal oxides will lead to overoxidation. The present study shows contrary data. Thus, no correlation exists between the redox sites and the rate of reaction (TOF) on the surface sites for isopropanol oxidation.

As can be seen from Figs. 5 and 6, partial oxidation of isopropanol seems to show the compensation effect (type C—both *E* and *A* variable) as suggested by Boudart [44]. Inactive redox oxides like Y_2O_3 and extremely active oxides like Ag₂O tend to deviate from the general trend. Similarly acidic oxides like V_2O_5 , which is very active and very inactive SiO₂ tend to drift away from the trend. Data from PtO and Au₂O₃ was not included in these figures since they are extremely active and hence have larger errors in determination of E_{app} .

5. Conclusions

Isopropanol chemisorption on the surface of various pure metal oxides at 110°C resulted in the formation of surface isopropoxide species. The surface species either underwent dehydrogenation or loss of a hydroxyl group to yield acetone or propylene, respectively. The number of active surface sites on the various pure metal oxides was $\sim 2-4 \,\mu mol/m^2$. SiO₂. due to the unreactive nature of its surface, showed a much lower value for active surface site density and MgO exhibited a much higher value for active surface site density due to the formation of MgCO₃. Precious metals, had a slightly higher active surface site density. The selectivity of the various oxide catalysts to different products, under differential conversion conditions (<10% conversion), reflects the nature of the active surface sites, with redox sites yielding acetone and acidic sites yielding propylene. Surface isopropoxide species is the common reaction intermediate for isopropanol oxidation and isopropanol chemisorption. Thus, the number of chemisorbed surface isopropoxide species at 110 °C was used to determine the TOF across the various metal oxide catalysts. The TOFs for acidic catalysts varied by eight-orders of magnitude $(10^1 \text{ to } 10^{-7} \text{ s}^{-1})$ and TOFs for redox catalysts varied by six-orders of magnitude (10^2 to 10^{-4} s⁻¹). There is a weak inverse correlation between the variation of the TOF (redox) and the bulk heats of formation of the metal oxides per oxygen atom at low $-\Delta H_{\rm f}$. There is no correlation between TOFs and TPR-H₂ reduction onset temperatures. Variations of the TOFs (redox) with the surface isopropoxide intermediate decomposition temperatures reveal an inverse trend for the least stable surface intermediates and there is very little variation in TOFs (redox) with the decomposition temperature for the moderately and less reactive surface intermediates. The selectivity of the metal oxide catalysts is independent of the TOFs and is an inherent property of the nature of the active surface site.

Acknowledgements

Support from DOE, Division of Basic Energy Sciences, Grant number DEFG02-3ER14350, is gratefully appreciated.

References

- J.M. Thomas, W.J. Thomas, Principles of Heterogeneous Catalysis, VCH, New York, 1997.
- [2] A.N. Desikan, L. Huang, S.T. Oyama, J. Phys. Chem. 95 (1991) 10050.
- [3] K.V.R. Chary, V. Vijayakuma, P.K. Rao, Langmuir 6 (1990) 1549.
- [4] B.M. Reddy, K.V.R. Chary, B.R. Rao, V.S. Subrahmanyam, C.S. Sunandana, N.K. Nag, Polyhedron 5 (1986) 191.
- [5] F. Majunke, M. Baerns, A. Baiker, R.A. Koeppet, Catal. Today 20 (1994) 53.
- [6] P.K. Rao, K. Narshimha, ACS Symp. Ser. 523 (1993) 231.
- [7] K.V.R. Chary, J. Chem. Soc., Chem. Commun. (1989) 104.
- [8] B.M. Reddy, B. Manohar, E.P. Reddy, Langmuir 9 (1993) 1781.
- [9] K.V.R. Chary, B.R. Rao, V.S. Subrahmanyam, Appl. Catal. A: Gen. 74 (1991) 1.
- [10] F. Arena, F. Frusteri, A. Paramliana, Appl. Catal. A: Gen. 176 (1999) 189.
- [11] J.E. Rekoske, M.A. Barteau, J. Catal. 165 (1997) 57.
- [12] M. Ai, S. Suzuki, J. Catal. 30 (1973) 362.
- [13] S.A. Larson, J.A. Widegren, J. Falconer, J. L. Catal. 157 (1995) 611.
- [14] E. Finocchio, R.J. Willey, G. Busca, V. Lorenzelli, J. Chem. Soc., Faraday Trans. 93 (1997) 175.
- [15] A. Ouqour, G. Coudurier, J. Vedrine, J. Chem. Soc., Faraday. Trans. 89 (1993) 3151.
- [16] V. Lusvardi, M. Barteau, W. Farneth, J. Catal. 153 (1995) 41.
- [17] G.C. Bond, S. Flamerz, Appl. Catal. 33 (1987) 219.
- [18] J. Cunningham, B.K. Hodnett, M. Ilyas, J. Tobin, E.L. Leahy, Faraday Discuss. Chem. Soc. 72 (1981) 283.
- [19] I. Carrizosa, G. Munuera, J. Catal. 49 (1977) 174.
- [20] I. Carrizosa, G. Munuera, J. Catal. 49 (1977) 189.
- [21] A.I. Biaglow, R.J. Gorte, S. Srinivasan, A.K. Datye, Catal. Lett. 13 (1992) 313.
- [22] J.E. Swain, M.V. Juskelis, J.P. Slanga, J.G. Miller, M. Uberio, N.D. Spencer, Appl. Catal. A: Gen. 139 (1996) 175.

- [23] M.I. Zaki, G.A.M. Hussein, A.K.H. Nohman, Y.E. Nasheed, Thermochim. Acta 273 (1996) 257.
- [24] M.I. Zaki, G.A.M. Hussein, H.A. El-Ammaay, S.A.A. Mansour, J. Polz, H. Knozinger, J. Mol. Catal. 57 (1990) 367.
- [25] O. Koga, T. Onishi, K. Tamaru, J. Chem. Soc., Faraday Trans. 76 (1980) 19.
- [26] J.M. Vohs, M.A. Barteau, J. Phys. Chem. 95 (1991) 297.
- [27] W.E. Farneth, R.H. Staley, A.W. Sleight, J. Am. Chem. Soc. 108 (1986) 2327.
- [28] G.A.M. Hussein, B.C. Gates, J. Catal. 176 (1998) 395.
- [29] R. Groff, J. Catal. 84 (1984) 215.
- [30] L. Braind, W. Farneth, I.E. Wachs, Catal. Today 62 (2000) 219.
- [31] R.C. Weast (Ed.), Handbook of Chemistry and Physics, CRC Press, Boca Raton, 1986–1987.
- [32] L.E. Briand, I.E. Wachs, J. Catal. 202 (2001) 268.
- [33] M. Badlani, I.E. Wachs, Catal. Lett. 75 (2001) 137-149.
- [34] A. Gervasini, A. Auroux, J. Catal. 131 (1991) 190.
- [35] R.H. Perry, D.W. Green (Eds.), Perry's Chemical Engineering Handbook, Seventh Edition, McGraw-Hill, New York, 1997.
- [36] C.T. Williams, C.G. Takoudis, M.J. Weaver, J. Phys. Chem. 102 (1998) 406.
- [37] C.T. Williams, H.Y.H. Chan, A.A. Tolia, M.J. Weaver, C.G. Takoudis, Ind. Eng. Chem. Res. 37 (1998) 2307.
- [38] H.Y.H. Chan, C.T. Williams, M.J. Weaver, C.G. Takoudis, J. Catal. 174 (1998) 191.
- [39] C.B. Wang, G. Deo, I.E. Wachs, J. Phys. Chem. 103 (1999) 5645.
- [40] A. Knop-Gericke, M. Havecker, T. Schedel-Niedrig, R. Schlogl, Catal. Lett. 66 (2000) 215.
- [41] H. Werner, D. Herein, G. Schulz, U. Wild, R. Schlogl, Catal. Lett. 49 (1997) 109.
- [42] G. Deo, I.E. Wachs, J. Haber, Crit. Rev. Surf. Chem. 4 (1994) 141.
- [43] J.M. Tatibouet, Appl. Catal. A: Gen. 148 (1997) 213.
- [44] M. Boudart, Kinetics of Chemical Processes, Prentice-Hall, Engelwood Cliffs, NJ, 1968, pp. 194–198.